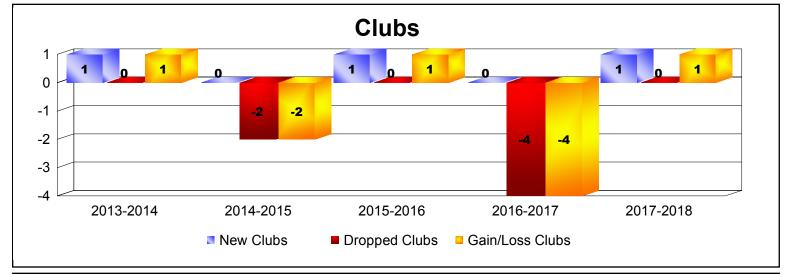
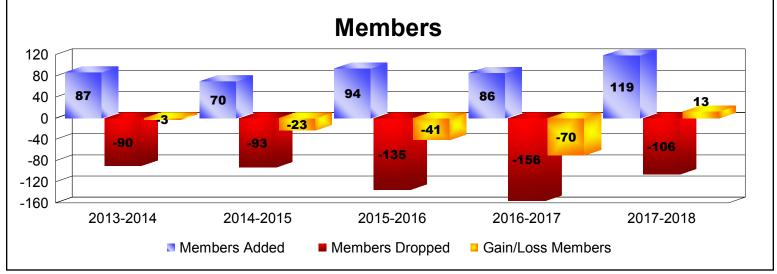
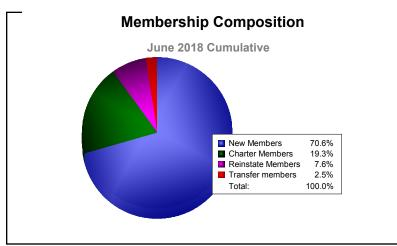
District 7 O

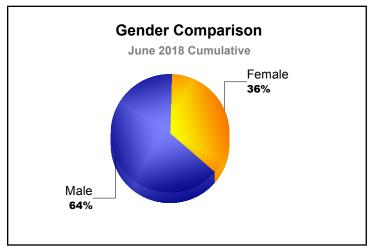
As of June 2018 Cumulative

Year	New Clubs	Dropped Clubs	Gain/ Loss Clubs	New Members	Charter Members	Reinstate Members	Transfer Members	Total Member Added	Total Members Dropped	Gain/ Loss Members
2013-2014	1	0	1	58	24	2	3	87	-90	-3
2014-2015	0	-2	-2	62	1	3	4	70	-93	-23
2015-2016	1	0	1	66	26	2	0	94	-135	-41
2016-2017	0	-4	-4	83	0	3	0	86	-156	-70
2017-2018	1	0	1	84	23	9	3	119	-106	13
Average	1	-1	-1	71	15	4	2	91	-116	-25









MBR0065 Page 1 of 1 8/27/2018 9:26:53AM